Product Line Up



구분	P/N	Function	PKG	비고
Linear	DW8501	Operating 5V~40V MAX PWM LTUT L5% Accuracy TDrating	TO-252 SOT-223	
	DW8502	Operating 5V~40V MAX PWM L±5% Accuracy TDrating	TO-263	
	DW 8505A	Operating 5V~40V MAX PWM 120°C TDrating	SOT-23	
	DW8506	Operating 5V~40V MAX Lagrange To	SOT-23	New Product
DC/DC Buck	DW8520	Operating 9V~450V O~10 Dimming Dimmin	8-SOIC	
	DW8522	Operating 4.5V~40V O=10 Dimming O=10 Dimming O=10 Dimming Dimm	8-SOIC 6 TDFN	
	DW8525	Operating 6V~35V On/Off	8-SOIC	
PFC	DW8527	Operating 90~265V UVLO Soft start THD Startup Q-Current External T-S-D 120°C TDrating	8-SOIC	
	DW8528	Operating 10.3~36V UVLO 6.5V Hystoresis FOP Cow Limit FOP Low Vos Voltage Reshaper Low Startup Q-Current External	8-SOIC	New Product
CV/CC	DW8508	Persating 10V~35V O~10 Dimming Dimmin	8-SOIC	New Product

DW850x: Linear type, LED Driver IC



The DW850X series are linear LED drivers for low/medium/high power LEDs. The DW850X series realize constant current driver ICs with simple circuit design. The DW850X provide cost-effective solutions for LED light bulbs, fluorescent lamp, street light, signage and decorative LED lighting, general lighting of flat panel displays, RGB backlighting, current stabilizer with DC/DC or AC/DC, general purpose constant current source

	DW8501	DW8502	DW8505A	DW8506	
Vin (min/max(V))	5V to 40V	5V to 40V	5V to 40V	6.5V to 40V	
Output Current(mA)	Up to 1.5A adjustable	Up to 2.5A adjustable	Up to 100mA adjustable	Up to 100mA adjustable	
Dropout Voltage	Max.0.3V @ ILED=300mA	Max. 1V @ ILED=1A	Max. 0.2V @ ILED=60mA	Max. 0.5V @ ILED=50mA	
Dimming	PWM	PWM	PWM	-	
Protection Function	Thermal derating	Thermal derating	Thermal derating Thermal derating		
Package Options	SOT223-5L(6.5 x 3.5 x 1.8) TO252-5L(6.5 x 5.5 x 2.3)	TO263-5L (10.16x15.35x4.57)	SOT23-5L (2.9 x 2.8 x 1.45)	SOT23-5L (2.92 x 2.8 x 1.3)	
Typical application circuit	Vin = 5 ~ 40Vdc VIN	Vin = 5 ~ 40Vdc	Vin = 5 ~ 40Vdc VIN DW8505A RS GND RS GND	Vin=6.5~40Vdc VIN DW8506 PSS GND RS GND	

DW8520/22/25/35 : DC-DC type, LED Driver IC



The DW8520/22/25/35 series are the step-down constant-current high-brightness LED drivers.

x	DW8520	DW8522	DW8525	DW8535	
Topology	Buck	Hysteretic buck	Buck	2-Channel Hysteretic Buck	
Efficiency	up to 90%	up to 97%	up to 96%	Up to 95%	
Input Voltage	9V~450V	4.5~40V	6V~35V	6.5V~60V	
Quiescent Current	Typical 0.5mA	Typical 1.0mA	Typical 1.2mA	Typical 3mA	
Switching Frequency	Constant frequency or constant off-time operation	Up to 2MHz	Fixed 300kHz	Up to 2MHz	
Dimming	PWM and Analog	PWM and Analog	-	PWM and Analog	
Protection Function	Thermal shutdown	Thermal derating, Thermal shutdown	Thermal derating, Thermal shutdown	Thermal derating	
Accuracy	10%	5%	5%	2.5%	
FET	External		Internal	External	
Package Option	8 SOIC(4.9 x 6.0 x 1.4)	6 TDFN(3.0 x 3.0 x 0.75)	8 SOIC(4.9 x 6.0 x 1.4)	16 SOIC(6 x 9.9 x 1.75)	
Typical application circuit	Vs Cin AD VREG CUT PWM DW8520 RT CS RS	IN Serse Dirmiring CUT VDD GND	VHERWARD 25V VIN VBST PROPERTY OF THE PROPERTY	ADJ DW8535 ADD DRYZ WITH CONTINUE CONTI	

DW8527/28: Primary PFC IC



The DW8527/28 series are active boundary-mode power factor correction controller for AC-DC SMPS applications.

х	DW8528	DW8527
Topology	PFC IC	PFC IC
VCC Operating Voltage	10.3V ~ 36V	10.3V ~ 22V
VCC Hystersis	6.5V	2.5V
Vcs Sensing Voltage	0.8V	0.8V
FET	External	External
AC High Voltage Input – THD/PF	High Performance THD/PF	-
Soft Start	-	Adjusted Soft Start time
Protection Function	Thermal shutdown, Feed back Open Protection	Thermal shutdown
Package Option	8 SOIC(4.9 x 6.0 x 1.4)	8 SOIC(4.9 x 6.0 x 1.4)
Typical application circuit	DMC528	OVOJI OV

DW8508 : CC/CV with Dimming Controller



The DW8508 is CC/CV(Constant Current & Constant Voltage) IC for stable LEDs driving in a secondary side.

x	DW8508	
Topology	Dual Opamp	
VCC Operating Voltage	8V ~ 36V	
Opamp Sink Diode	No need	
Dimming	Analog / PWM	
0 -10 Dimming	Good Implementation	
ʻ 0 ʻ Dimming	No Flicker	
Protection Function	OVP, LED Open, LED short, Thermal Protection	
Package Option	8 SOIC(4.9 x 6.0 x 1.4)	
Typical application circuit	VOUT ** CPAN FOR CPAN	

DW8500: Linear type, Middle power LED Driver IC



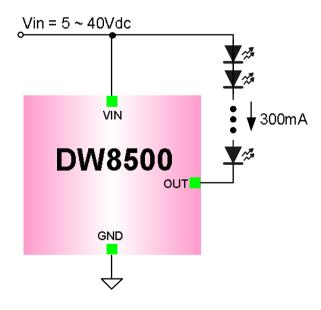
Features

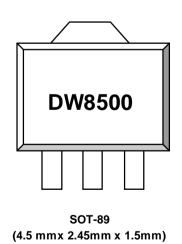
- 5V to 40V Supply voltage
- Regulated output current 300mA fixed
- Low dropout voltage: Max. 300mV @ ILED=300mA
- Built-in thermal derating circuit
- Thermal enhanced package SOT89-3L

Applications

- LED light bulbs
- Signage and decorative LED lighting
- General lighting of flat panel displays
- RBG backlighting
- Current stabilizer with DC/DC or AC/DC
- General purpose constant current source

Typical Application





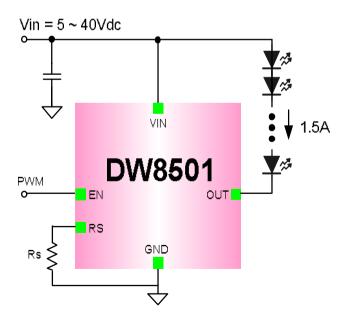
DW8501: Linear type, High power LED Driver IC



Features

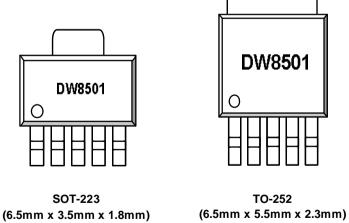
- 5V to 40V Supply voltage
- Regulated output current up to 1.5A adjustable
- Low dropout voltage: Max. 1V @ ILED=1A
- Built-in thermal derating circuit
- Available PWM dimming control
- Thermal enhanced package SOT223-5L, TO252-5L

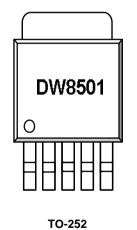
Typical Application



Applications

- LED light bulbs
- Signage and decorative LED lighting
- General lighting of flat panel displays
- Automotive
- RBG backlighting
- Current stabilizer with DC/DC or AC/DC
- General purpose constant current source





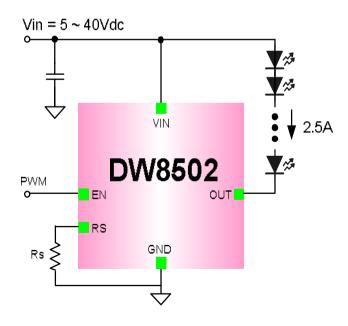
DW8502: Linear type, High power LED Driver IC



Features

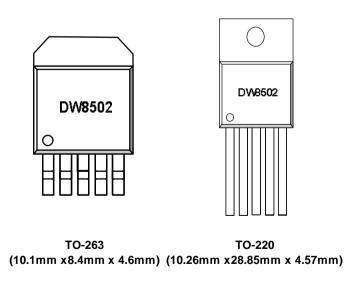
- 5V to 40V Supply voltage
- Regulated output current up to 2.5A adjustable
- Low dropout voltage: Max. 1V @ ILED=1A
- Built-in thermal derating circuit
- Available PWM dimming control
- Thermal enhanced package TO263-5L, TO220-5L

Typical Application



Applications

- LED light bulbs
- Signage and decorative LED lighting
- General lighting of flat panel displays
- Automotive
- RBG backlighting
- Current stabilizer with DC/DC or AC/DC
- General purpose constant current source



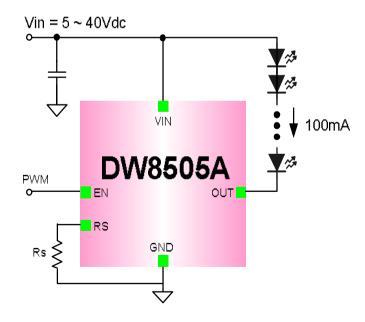
DW8505A: Linear type, Low power LED Driver IC



Features

- 5V to 40V Supply voltage
- Regulated output current up to 100mA adjustable
- Low dropout voltage: Max. 0.2V @ ILED=60mA
- Built-in thermal derating circuit
- Available PWM dimming control
- Thermal enhanced package SOT23-5L

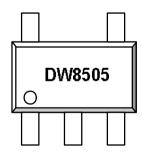
Typical Application



Applications

- LED light bulbs
- Signage and decorative LED lighting
- General lighting of flat panel displays
- Automotive
- RBG backlighting
- Current stabilizer with DC/DC or AC/DC
- General purpose constant current source

Package



SOT23-5 (2.9mmx2.8mmx0.7mm)

DW8506: Linear type, Low power LED Driver IC



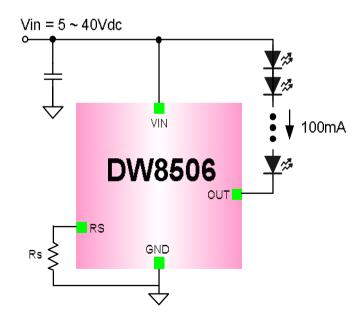
Features

- 6.5V to 40V Supply voltage
- Regulated output current up to 100mA adjustable
- Low dropout voltage: Max. 0.6V @ ILED=50mA
- Built-in thermal dereting circuit
- Thermal enhanced package SOT23-5L


Applications

- LED light bulbs
- Signage and decorative LED lighting
- General lighting of flat panel displays
- RBG backlighting
- Current stabilizer with DC/DC or AC/DC
- General purpose constant current source

Typical Application



Package



SOT23-5 (2.9mmx2.8mmx0.7mm)

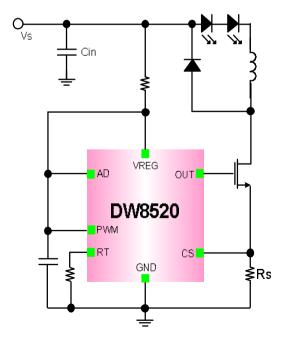
DW8520: Universal High power LED Driver IC



Features

- 9V to 450V supply voltage
- Buck converter topology LED drivers
- Internal zener regulator
- Constant frequency or constant off-time operation
- Linear and PWM dimming capability
- Open loop peak current controller
- High efficiency up to 90%
- Thermal enhanced package SOIC-8

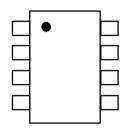
Typical Application



Applications

- DC/DC or AC/DC LED driver applications
- Signage and decorative LED lighting
- General lighting of flat panel displays
- RGB backlight
- General purpose constant current source
- Bulb light

Package



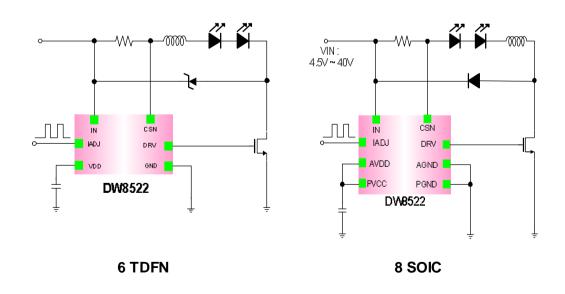
DW8522: High Speed/Performance LED Driver IC



Features

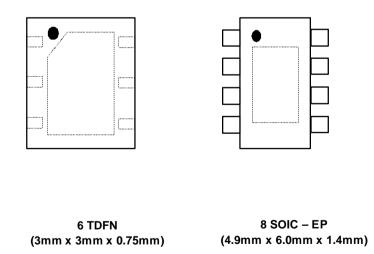
- 4.5V to 40V Input voltage range
- Hysteretic buck control: Low parts count
- Single pin On/Off and brightness control Using DC voltage and PWM
- Thermal derating function
- 20KHz maximum dimming PWM frequency
- Up to 2MHz switching frequency
- ±2.5% LED current accuracy
- Thermal enhanced package SOIC-8, TDFN-6

Typical Application



Applications

- MR16, PAR, L-Tube Lighting
- Offline LED lamps and fixtures
- Signage and Decorative lighting
- General purpose LED lighting



DW8525: 1A Buck Converter LED Driver IC



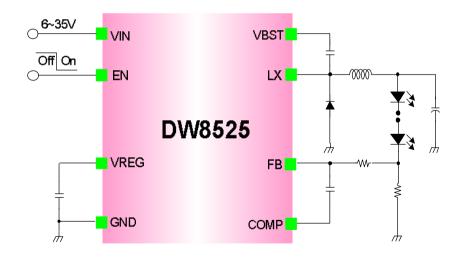
Features

- 6V to 35V supply voltage
- Buck converter topology LED drivers
- 1.0A Output current
- Internal high-side switch
- Fixed 300kHz internal oscillator
- Thermal shutdown and short-circuit protection
- Thermal enhanced package SOIC-8

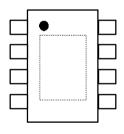
Applications

- MR16 Lighting
- Offline LED lamps and fixtures
- Signage and Decorative lighting
- General purpose LED lighting

Typical Application



Package



DW8527: Primary PFC IC



Features

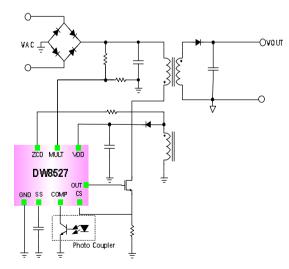
- Transition mode PFC controller
- Multiplier with Improved power factor and THD
- Ultra low start-up (30uA) / Quiescent current (2.5mA)
- On chip filter on current sense
- -600mA/+800mA Totem pole gate driver
- Built-In protection (Soft-Start, OVP, UVLO, Feedback Open)
- Open load regulation
- 2nd detect by comp voltage

Vcomp=low: No load, OVP

Vcomp>4V: Load open, FB-GND Short

- Zero current switching for low power consumption

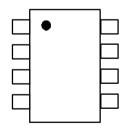
Typical Application



Applications

- All of LED lighting Applications
- AC Input LED Lighting Applications
- In / Outdoor Lighting, Street, Roadway, Parking, Construction Lamp

Package



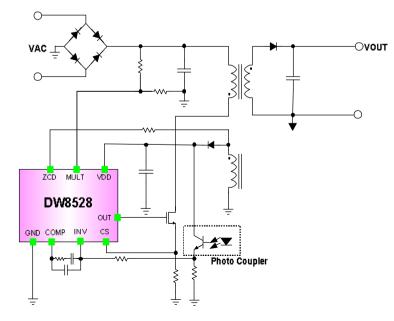
DW8528: Primary PFC IC



Features

- Wide operating range of VCC (9.5~36V)
- Boundary mode PFC control
- Improved power factor and THD
- Extremely low startup low quiescent current
- On chip filter on current sense
- Disable function on ZCD pin
- -600mA/+800mA Totem pole gate driver
- Under voltage lock out
- Output over voltage protection
- Thermal shutdown protection
- VCC over voltage protection (VCC>40V)
- Feedback open protection

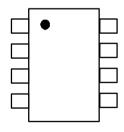
Typical Application



Applications

- All of LED lighting Applications
- AC Input LED Lighting Applications
- In / Outdoor Lighting, Street, Roadway, Parking, Construction Lamp

Package



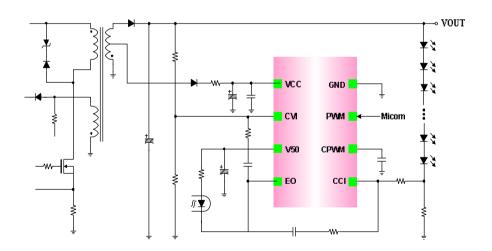
DW8508 : CC/CV with Dimming Controller



Features

- Constant current & Constant voltage Driving
- Wide range operating voltage (8V~30V)
- Built in 5V Regulator
- PWM/Analog Dimming Control: 0V ~ 10V Dimming (0V LED No flicker)
- Thermal derating function
- Built in Protection circuit (LED Open/Short)
- Low feedback voltage (0.3V)
- Thermal enhanced package SOIC-8

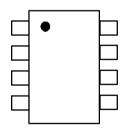
Typical Application



Applications

- All of LED lighting Applications
- AC Input LED Lighting Applications
- In / Outdoor Lighting, Street, Roadway, Parking, Construction Lamp

Package



DW8535: High Speed/Performance 2CH LED Driver IC

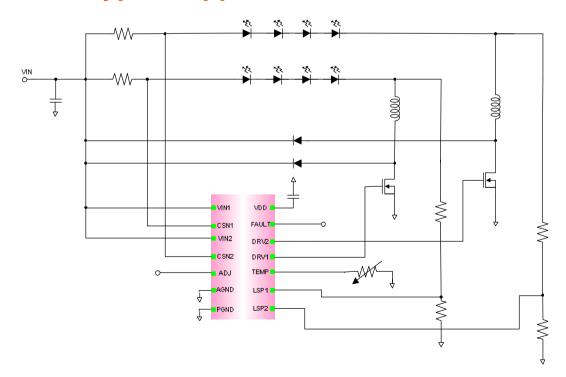


шшиши

Features

- 6.5V to 60V Input voltage range
- 2-Channel hysteretic buck control
- +/-2.5% LED Current accuracy
- Up to 95 % efficiency
- Analog and PWM dimming simultaneously
- Various fault detection or protection function (LED open/short, Temperature, TSD)
- Up to 2MHz switching frequency
- Over temperature derating (30%)


Typical Application



Applications

- Offline LED lamps and fixtures
- Signage and Decorative lighting
- General purpose LED lighting
- LED Streetlights
- LED Flat Panel Lighting

Package



16 SOIC (10mm x 6.2mm x 1.75mm)